



David E. Martin

Speaker, Author, Fully Human

Headlines make bad Science...
but they sure sell

Butterfly' of the Week:

www.davidmartin.world

US is still 'knee-deep' in the first wave of the coronavirus pandemic, Fauci says

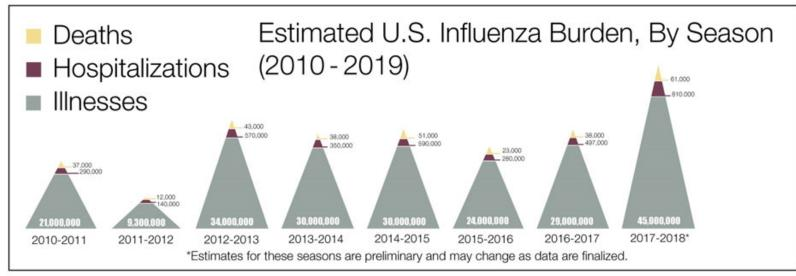
By Christina Maxouris and Amir Vera, CNN ① Updated 8:02 AM ET, Tue July 7, 2020

cnn.com/2020/07/06/health/us-coronavirus-monday/index.html

Almost 3 million Americans have been infected with Covid-19, including a growing number of young adults. More than 130,000 Americans have died from the disease, and some survivors are grappling with long-term complications. A possible factor in the rapid spread is silent transmission through asymptomatic or pre-symptomatic cases, according to a report published in the Proceedings of the National Academy of Sciences Monday.

https://www.cnn.com/2020/07/06/health/us-coronavirusmonday/index.html





Why Aren't We Dying?

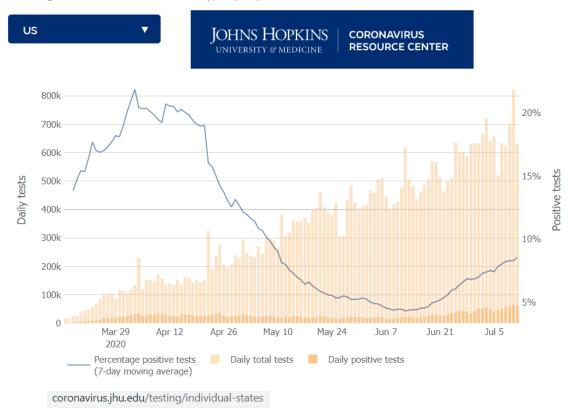
▼ Table 1. Deaths involving coronavirus disease 2019 (COVID-19), pneumonia, and influenza reported to NCHS by week ending date, United States. Week ending 2/1/2020 to 7/4/2020.*

Updated July 10, 2020

cdc.gov/nchs/nvss/vsrr/COVID19/

Week ending date in which the death occurred	All Deaths involving COVID- 19 (U07.1) ¹	Deaths from All Causes	Percent of Expected Deaths ²	Deaths involving Pneumonia, with or without COVID-19, excluding Influenza deaths (J12.0-J18.9) ³	Deaths involving COVID-19 and Pneumonia, excluding Influenza (U07.1 and J12.0-J18.9) ³	All Deaths involving Influenza, with or without COVID-19 or Pneumonia (J09–J11), includes COVID-19 or Pneumonia ⁴	Deaths involving Pneumonia, Influenza, or COVID-19 (U07.1 or J09–J18.9) ⁵
Total Deaths	119,318	1,345,941	105	128,582	51,572	6,509	201,881
5/23/2020	6,915	58,607	111	5,637	2,884	22	9,686
5/30/2020	5,817	55,608	107	4,935	2,356	10	8,406
6/6/2020	4,577	53,952	102	4,495	1,981	11	7,102
6/13/2020	3,577	51,372	98	3,905	1,590	10	5,899
6/20/2020	2,532	46,570	86	3,256	1,077	5	4,716
6/27/2020	1,024	35,650	56	1,979	417	4	2,590
7/4/2020	302	20,687	23	991	163	0	1,130

This page was last updated on Sunday, July 12, 2020 at 03:00 AM EDT.



Data Source: Testing data from The COVID Tracking Project.

How were we calculating "expected"?



• 52,166 deaths with laboratory confirmed presence of COVID-19 (viral or radiographic?)

 During the same period, CDC's "death watch" recorded 94,574 deaths from COVID-19

https://www.cdc.gov/mmwr/volumes/69/wr/mm6928e1.htm?s_cid=m m6928e1_w#contribAff

How did we calculate "expected"?



> PLoS One. 2015 Mar 4;10(3):e0118369. doi: 10.1371/journal.pone.0118369. eCollection 2015.

Estimating Influenza Disease Burden From Population-Based Surveillance Data in the United States

Carrie Reed ¹, Sandra S Chaves ¹, Pam Daily Kirley ², Ruth Emerson ², Deborah Aragon ³, Emily P Hancock ⁴, Lisa Butler ⁴, Joan Baumbach ⁴, Gary Hollick ⁵, Nancy M Bennett ⁵, Matthew B Laidler ⁶, Ann Thomas ⁶, Martin I Meltzer ⁷, Lyn Finelli ¹

Affiliations + expand

PMID: 25738736 PMCID: PMC4349859 DOI: 10.1371/journal.pone.01/8369

Free PMC article pubmed.ncbi.nlm.nih.gov/25738736/

Materials and Methods

Go to: ☑

We based our method for estimating the U.S. influenza disease burden on annual surveillance data collected through the Influenza Hospitalization Surveillance Network (FluSurv-NET). This network conducts population-based sentinel surveillance for laboratory-confirmed influenza-associated hospitalizations from October to the following April in 13 geographically diverse surveillance areas across the U.S., covering approximately 9% of the country's population. Surveillance officers identify all laboratory-confirmed influenza hospitalizations that occur among residents of the surveillance areas by monitoring 282 hospitals in 79 counties. Data from all sites are https://www.ncbi.nlm.nih.gov/pmc/articles/PMC4349859/

 "Normal" deaths with laboratory confirmed presence of influenza associated pathology

 Note that the CDC's own standard required "laboratory confirmed" and not random symptom classification

So why did we need the change?



https://www.npr.org/2020/05/07/851712311/u-sfield-hospitals-stand-down-most-without-treating-anycovid-19-patients

Gilead's coronavirus treatment remdesivir to cost \$3,120 per U.S. patient with private insurance

MARKETS BUSINESS INVESTING TECH POLITICS CNBC TV

- . The company has been donating doses to the U.S. government for distribution since





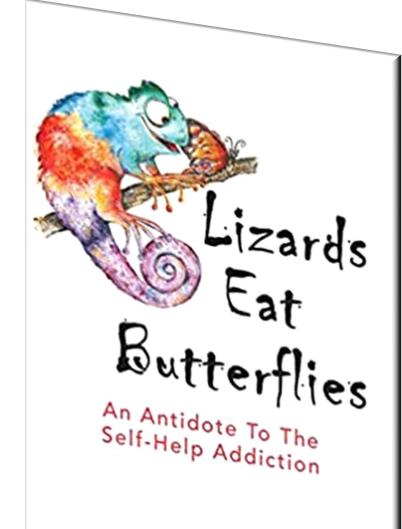
https://www.wsi.com/articles/u-s-commits-2-billion-for-covid-19-vaccine-drug-supplies-11594132175

...and let's not forget EVENT201

Sherlock Biosciences and binx health Announce Global Partnership to Develop First CRISPR-based Point-of-care Test for COVID-19

binx health's Proven Molecular io Platform Combined with SHERLOCK™ CRISPR Technology Will Enable Rapid. Accurate Testing for SARS-CoV-2 in Retail and Near-patient Settings

https://sherlock.bio/sherlock-biosciences-and-binxhealth-announce-global-partnership-to-developfirst-crispr-based-point-of-care-test-for-covid-19/



Dr. David E. Martin

Lizards Eat Butterflies: an antidote to the "Self-help" Addiction unveils how we're living on this planet and how we could do so much more to improve our experience with a shift in perspective. In a triumph of cutting-edge science, social commentary, and deeply personal life experience, David Martin shows us that, with an alteration in perspective, that which stands in the way of our humanity is an illusion that can be eradicated.



https://www.amazon.com/Lizards-Eat-Butterflies-Self-Help-Addiction/dp/1735011207/ref=mp s a 1 1?dchild=1&key words=david+martin+lizards+eat+butterflies&qid=15916314 99&sr=8-1

BARNES&NOBLE

https://www.barnesandnoble.com/w/lizards-eat-butterflies-david-martin/1137118509?ean=9781735011202